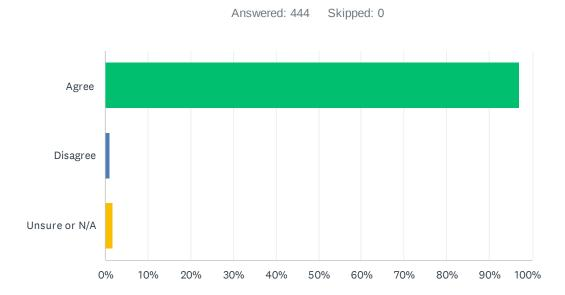
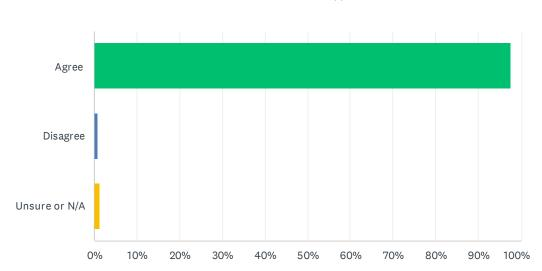
Q1 The Clarksville School System provides a safe learning environment for my child.



ANSWER CHOICES	RESPONSES	
Agree	97.07% 43.	1
Disagree	1.13%	5
Unsure or N/A	1.80%	8
TOTAL	44-	4

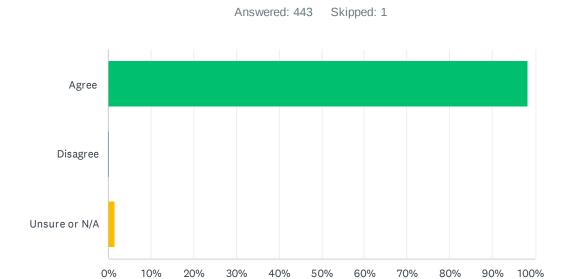
Q2 The faculty and staff are friendly and welcoming.





ANSWER CHOICES	RESPONSES
Agree	97.74% 433
Disagree	0.90% 4
Unsure or N/A	1.35%
TOTAL	443

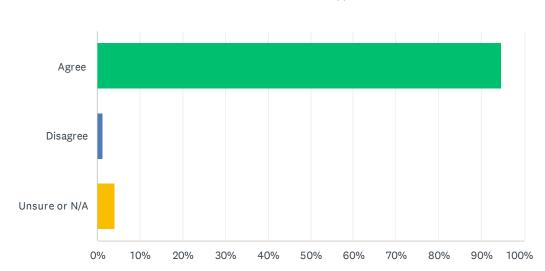
Q3 The buildings and grounds are clean and well-maintained.



ANSWER CHOICES	RESPONSES	
Agree	98.19%	435
Disagree	0.23%	1
Unsure or N/A	1.58%	7
TOTAL		443

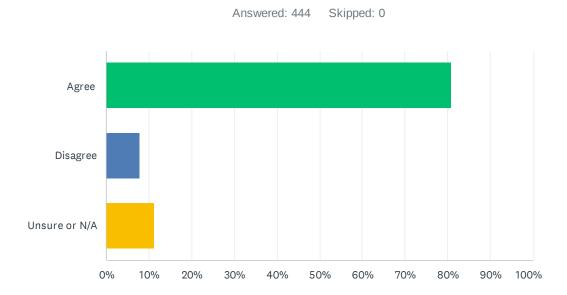
Q4 Teachers have a positive attitude toward my child.





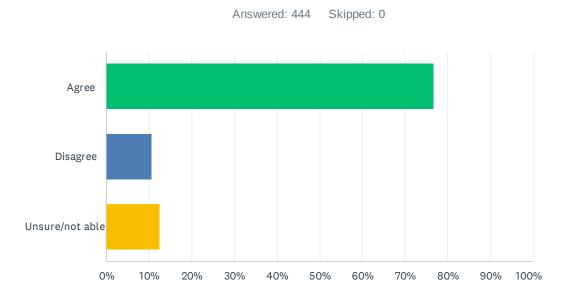
ANSWER CHOICES	RESPONSES
Agree	94.58% 419
Disagree	1.35% 6
Unsure or N/A	4.06% 18
TOTAL	443

Q5 I check my child's grades, assignments, absences, and discipline referrals on the school's learning management system (Schoology).



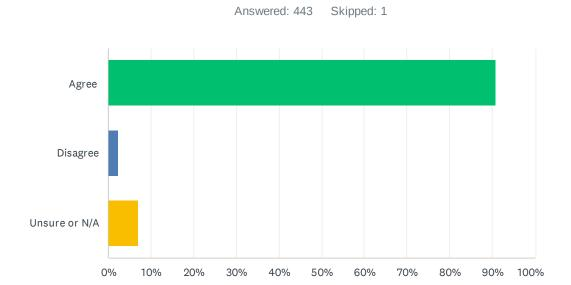
ANSWER CHOICES	RESPONSES	
Agree	80.86% 35	9
Disagree	7.88%	5
Unsure or N/A	11.26% 5	0
TOTAL	44	4

Q6 I access the internet at home via Schoology to view my student's lessons, projects, schedule, and assignments.



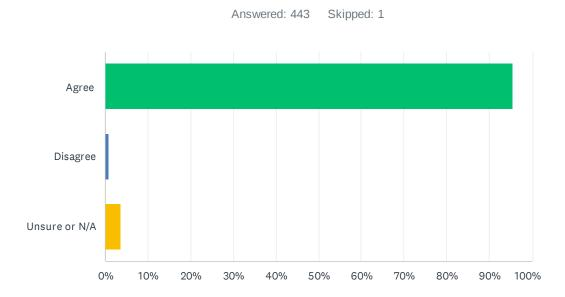
ANSWER CHOICES	RESPONSES
Agree	76.80% 341
Disagree	10.59% 47
Unsure/not able	12.61% 56
TOTAL	444

Q7 Teachers respond to my phone calls, notes or emails within 24 hours.



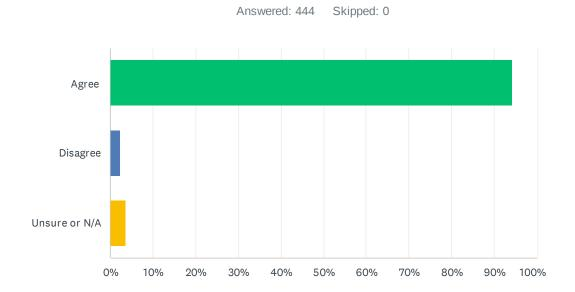
ANSWER CHOICES	RESPONSES
Agree	90.74% 402
Disagree	2.26% 10
Unsure or N/A	7.00% 31
TOTAL	443

Q8 Clarksville educational programs provides the necessary tools for my child to receive a great education.



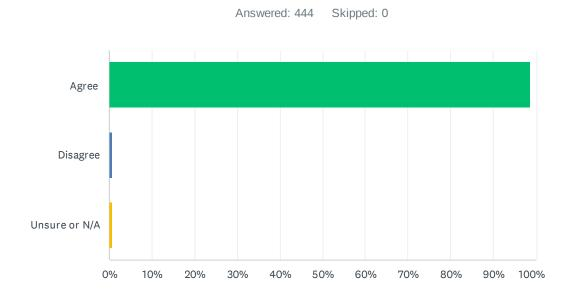
ANSWER CHOICES	RESPONSES	
Agree	95.49%	423
Disagree	0.90%	4
Unsure or N/A	3.61%	16
TOTAL		443

Q9 Homework assignments seem to be relevant and of reasonable length.



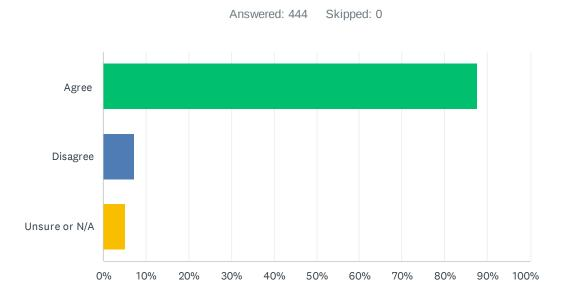
ANSWER CHOICES	RESPONSES
Agree	94.14% 418
Disagree	2.25% 10
Unsure or N/A	3.60% 16
TOTAL	444

Q10 My child's education is important to the teachers and administrators.



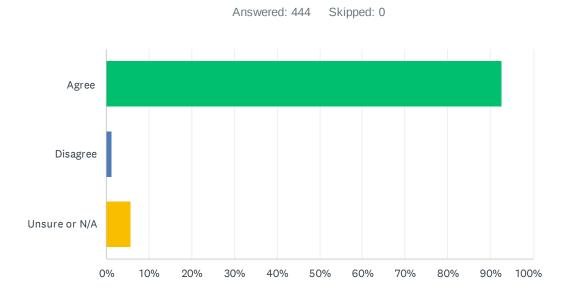
ANSWER CHOICES	RESPONSES
Agree	98.65% 438
Disagree	0.68% 3
Unsure or N/A	0.68% 3
TOTAL	444

Q11 I read through the student handbook with my child to gain a better understanding of the rules and policies of the school.



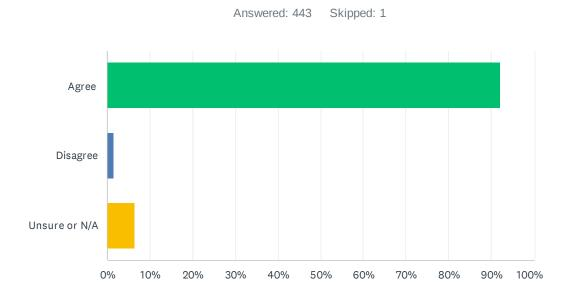
ANSWER CHOICES	RESPONSES	
Agree	87.61%	389
Disagree	7.21%	32
Unsure or N/A	5.18%	23
TOTAL	4	144

Q12 I have read and signed the School/Parent Compact.



ANSWER CHOICES	RESPONSES
Agree	92.79% 412
Disagree	1.35% 6
Unsure or N/A	5.86% 26
TOTAL	444

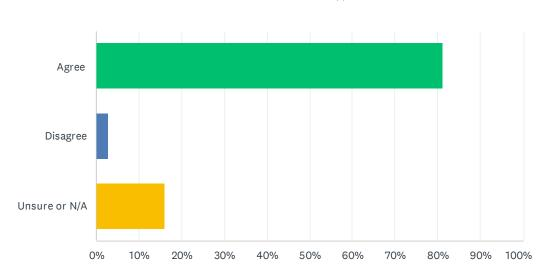
Q13 I have been provided with the district/building parental engagement policy.



ANSWER CHOICES	RESPONSES	
Agree	92.10%	408
Disagree	1.58%	7
Unsure or N/A	6.32%	28
TOTAL		443

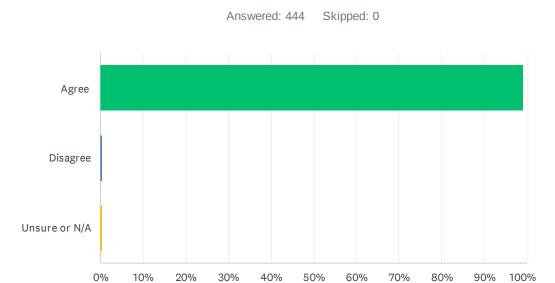
Q14 I have been provided with explanation of the district's Title I programs.





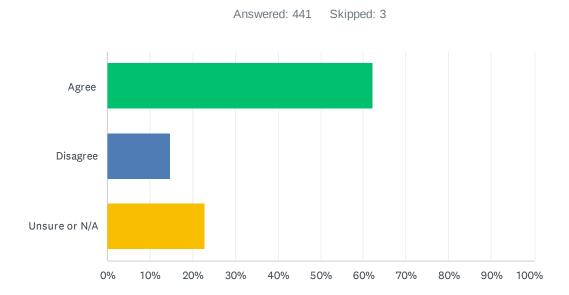
ANSWER CHOICES	RESPONSES
Agree	81.22% 359
Disagree	2.71% 12
Unsure or N/A	16.06% 71
TOTAL	442

Q15 I attend parent/teacher meetings when offered.



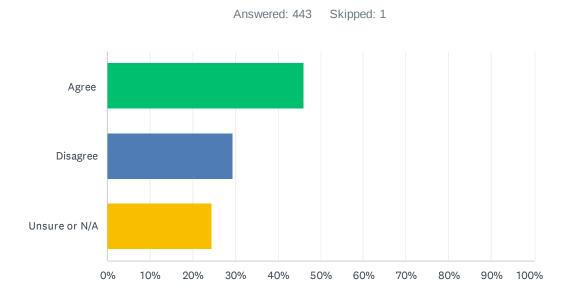
ANSWER CHOICES	RESPONSES
Agree	99.10% 440
Disagree	0.45% 2
Unsure or N/A	0.45% 2
TOTAL	444

Q16 I volunteer my time and talents at the school when possible.



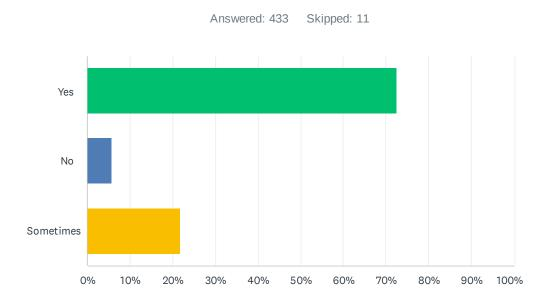
ANSWER CHOICES	RESPONSES	
Agree	62.36%	275
Disagree	14.74%	65
Unsure or N/A	22.90%	101
TOTAL		441

Q17 I have visited a Clarksville Schools Parent Resource Center.



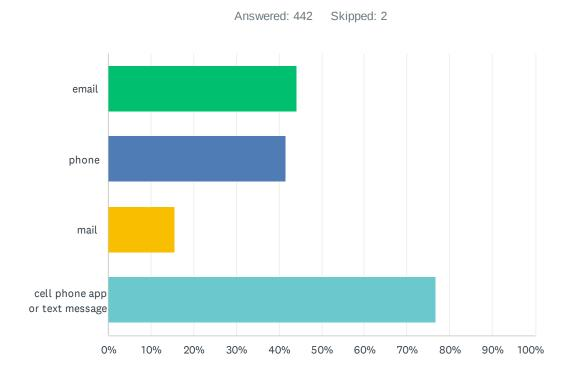
ANSWER CHOICES	RESPONSES	
Agree	46.05%	204
Disagree	29.35%	130
Unsure or N/A	24.60%	109
TOTAL		443

Q18 Grades k-5: I read with or to my child at least three times per week.Grades 6-12: I talk about or read the same/similar book(s) my student reads at least three times a week.



ANSWER CHOICES	RESPONSES
Yes	72.52% 314
No	5.77%
Sometimes	21.71% 94
TOTAL	433

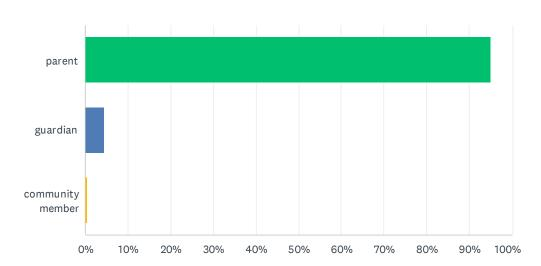
Q19 I prefer to receive school information via (select all that apply)



ANSWER CHOICES	RESPONSES	
email	44.12%	195
phone	41.63%	184
mail	15.61%	69
cell phone app or text message	76.70%	339
Total Respondents: 442		

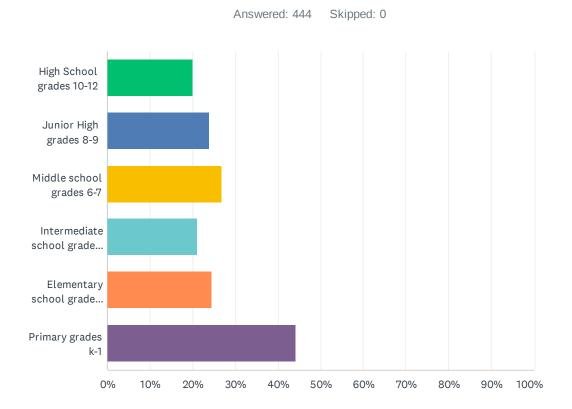
Q20 I am a...

Answered: 442 Skipped: 2



ANSWER CHOICES	RESPONSES
parent	95.02% 420
guardian	4.52% 20
community member	0.45% 2
TOTAL	442

Q21 My child(ren) attend(s) Check all that apply:



ANSWER CHOICES	RESPONSES	
High School grades 10-12	20.05%	89
Junior High grades 8-9	23.87%	106
Middle school grades 6-7	26.80%	119
Intermediate school grades 4-5	21.17%	94
Elementary school grades 2-3	24.55%	109
Primary grades k-1	44.14%	196
Total Respondents: 444		

Q22 Comments

Answered: 29 Skipped: 415