

District Report Card 2022 - 2023

For more detailed information, please visit https://msrc.mdek12.org.



Choctaw County School District Ackerman, MS



19 East Main Street Ackerman, MS 39735



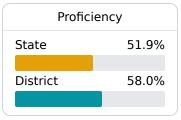
Stewart G. Beard Jr. glenbeard@choctawsd.ms

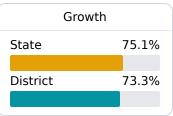
School Accountability Grade Components

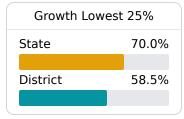
Mississippi's accountability system assigns "A" through "F" letter grades for schools and districts. Grades are based on student achievement, student growth, student participation in testing, and other academic measures.

Math

Measurements of student performance on the statewide math assessment.

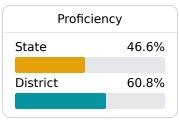


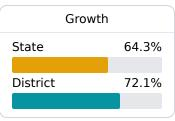


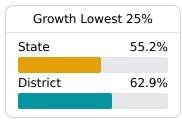


English

Measurements of student performance on the statewide English language arts (ELA) assessment.

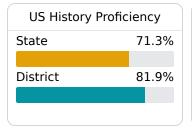


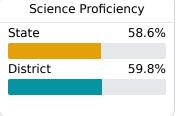




Other Measures

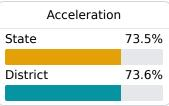
Other measurements of student performance that factor into the accountability grade.

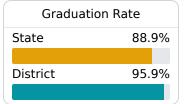


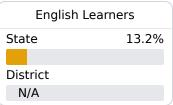


Readir	iess				
State	48.9%				
District	63.4%				
English Learners					
State	13.2%				

College & Career

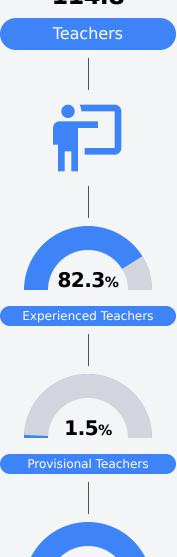






Teacher Data

114.8



99.3%

In-Field Teachers



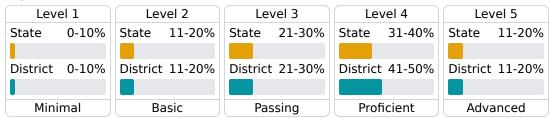
Choctaw County School District

Detailed Assessment and Other Data

Student Performance

The following information shows each level of student performance on statewide assessments.

Math



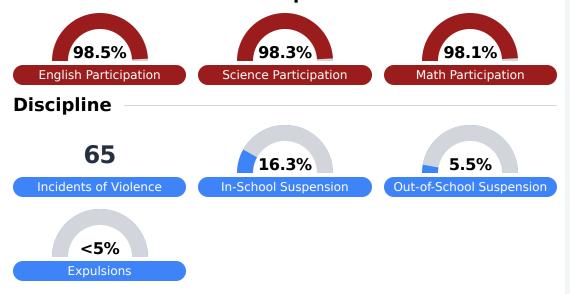
English

Level 1		Level 2		Level 3		Level 4		Level 5	
State	8.3%	State	17.0%	State	29.7%	State	29.3%	State	15.7%
District	0-10%	District	0-10%	District 21-30%		District 31-40%		District 21-30%	
Minimal		Basic		Passing		Proficient		Advanced	

Science

Level 1		Level 2		Level 3		Level 4		Level 5	
State	11.4%	State	11.9%	State	20.8%	State	33.6%	State	22.3%
District	13.4%	District	10.6%	District	21.5%	District	34.9%	District	19.7%
Minimal		Basic		Passing		Proficient		Advanced	

Student Assessment Participation



Other Data



14.4 %

Chronic Absenteeism



74.6%

Post-Secondary Enrollment



42.1%

Advanced Course Participation